

# **Energy Commission's Battery and Energy Storage System Lists**

Erica Chac Abtin Mehrshahi Joseph Omoletski

Renewable Energy Division August 29, 2019





### Agenda

- 1. Energy Commission's Battery & Energy Storage System Lists
- 2. Energy Commission's Listing Request Review Process
- 3. Battery Listing Request
- 4. Energy Storage System (ESS) Listing Request
- 5. Listing Request Forms
- 6. JA12- Qualification Requirement for Battery Storage System
- 7. Summary Tables Listing Request Documentation Requirements
- 8. Tips for a Successful Listing Request
- 9. Common Reasons for Rejection
- 10. Updates and Revisions to Inverter List Format
- 11. Additional Resources for Applicants
- 12. Q&A




## Energy Commission's Battery & Energy Storage System Lists

California Senate Bill 1 (SB 1) (Murray, Chapter 132, Statutes of 2006)

7<sup>th</sup> edition of SB 1 Guidelines

http://www.energy.ca.gov/sb1/documents/





## Energy Commission's Battery & Energy Storage System Lists



most popular


e-mail address

SUBSCRIBE

SEARCH

GO

About I Consumers I Professionals I Equipment I Resources I Solar Basics I News & Media I Contacts



Home > equipment

#### **Battery and Energy Storage Systems (ESS)**

The California Energy Commission led the Energy Storage List Working Group, comprised of nationally recognized testing labs, solar and storage equipment manufacturers, trade groups, utilities, and other governmental entities to facilitate the addition of Battery and Energy Storage Systems (ESS) to the Energy Commission's Solar Equipment Lists.

Effective August 21, 2019, the listing request forms used to request listing of Battery and Energy Storage Systems (ESS) to the Energy Commission's Solar Equipment Lists have been uploaded. The List of Battery and the List of Energy Storage Systems (ESS) are included as separate lists:

- The Battery List includes electrochemical Battery equipment certified to UL 1973 standards.
- The Energy Storage Systems (ESS) List includes electrochemical Energy Storage Systems certified to UL 9540 standards.

The forms and instructions can be accessed below.

Please note that the Energy Commission's Solar Equipment Lists updates are typically completed twice a month, on the 1st business day of the month and the 15th of the month or the following business day.

Submit inquiries regarding the Energy Commission's Solar Equipment Lists to the California Energy Commission at SolarEquipment@energy.ca.gov. For any equipment listing related questions, please contact the Solar Equipment Call Center at 916-654-4120.

#### List of Battery and Energy Storage Systems (ESS)

Effective August 21, 2019, the List of Battery and the List of Energy Storage Systems (ESS) have been added to the Energy Commission's Solar Equipment Lists.

There is one version of the List of Battery available for download, and two versions of the List of Energy Storage Systems (ESS) available for download – Simplified version and Full Data version. The Simplified version is intended to show basic information such as manufacturer, model number, description, and basic equipment data. The Full Data version contains additional information and more detailed equipment data that may be of interest to

Click on the links below to download the current list of eligible Battery and Energy Storage Systems (ESS):



# **Energy Commission's Battery & Energy Storage System Lists**

### **Battery List Format**

Battery Lis	st (Full Data	a)												
Data has not cl	hanged since M	lay 15, 2019												
Batteries List I	Notes													
sacteries List i	ivotes													
				ds' Reference Joint Appendix 12. This a nce credit. For more information refer t										
	(2) Ma	aximum continuous d	<b>ischarge rate</b> as sta	ated by the manufacturer on the spec sh	neet.									
		<b>Guidelines for Calif</b>	ornia's Solar Electr	ic Incentive Programs (Senate Bill 1)										
Blu	ue colored text indic	cates that the model r	number occurs mu	ltiple times on the list under different i	manufacturer name	es.								
Manufacturer Name	Brand <sup>1</sup>	Model Number	Technology	Description	UL 1973 Certification		Nameplate Energy Capacity	Maximum Continuous Discharge Rate <sup>2</sup>	Manufacturer Declared Roundtrip Efficiency	Certified JA12 Control Strategies <sup>1</sup>	Declaration for JA12 Submitted <sup>1</sup>	Notes	CEC Listing Date	Last Update
					Certifying Entity	Certificate Date (mm/dd/yyyy)	(kWh)	(kW)	(%, Ac-AC) <sup>1</sup>				(mm/dd/yyyy)	(mm/dd/yyy
MFR A	Brand X	ABC-225B	Lithium-Ion	225 W, 2.2 kWh, lithium-ion battery pack	CSA Group	12/4/2018	2.2	0.225	80	Basic, TOU	Y		2/1/2019	
MFR B	Brand Y	DCB300-L	Lithium-Ion	300 W, 3 kWh, lithium-ion battery pack	TUV Rheinland of North America	1/6/2019	3	0.3	No Information Submitted	No Information Submitted	N		2/1/2019	



## Energy Commission's Battery & Energy Storage System Lists

### Energy Storage System (ESS) List Format

Data has not	orage Sys	tems List ( May 15, 2019	Full Data)																			
Storage Syste	ms List Notes																					
(1) This informa	ion references th	ne 2019 Building Er	nergy Efficiency Sta		ce Joint Appendix For more informatio			ements for energy :	storage system:	s to qualify for battery storage compliance												
(2) <b>RPP</b>	: UL 1741 SA13 te	ested with reactive	power priority (whe	n operating at app	parent power capa	acity, inverter will re	educe active p	ower as needed to	ensure curve-r	equired reactive power is provided)												
			(3) Maximo	um continuous	discharge rate	as stated by the	manufacturer c	in the spec sheet.														
		to comply with Sup	plement SA. Multip	ole certificate date	es with different firm	nware versions ma	y be listed if ne		s were certified	nware versions may be listed for a single under Supplement SA and reported by the												
Blue colored		nes for California's S t the model numbe				facturer names.																
																			CSIP Certification		Declared Roundtrip	
Manufacture Name	Brand <sup>1</sup>	Model Number	Technology	UL 9540 C	Certification	UL 1741 Supplement SA Testing	UL 1741 SA13 Volt- Var	UL 1741 SA Freq-₩att Volt-₩att	Common Smart Inverter Profile Conformance	Description	Nameplate Energy Capacity	Nameplate Power	Nominal Voltage	Maximum Continuous Discharge Rate <sup>3</sup>		1741 Supplement fication (SA8-		UL 1741 SA Freq-Watt Volt-Watt	CSIP Cer	tification	Manufacture Declared Roundtrip Efficiency	
	Brand <sup>1</sup>		Technology	UL 9540 C Certifying Entity	Certification  Certificate  Date  (mm/dd/yyyy)	Supplement	SA13 Volt-	Freq-₩att Volt-₩att	Smart Inverter		Energy			Continuous Discharge				Freq-Watt	CSIP Cer Certifying Entity	Certificate Date [mo/day/yr]	Declared Roundtrip	
Name	Brand <sup>1</sup> Brand 1		Technology  Flow Battery	Certifying	Certificate Date	Supplement SA Testing	SA13 Volt- Var	Freq-Watt Volt-Watt	Smart Inverter Profile Conformance		Energy Capacity	Power	Voltage	Continuous Discharge Rate <sup>3</sup>	Certi Certifying	fication (SA8-S	Firmware Version(s)	Freq-Watt Volt-Watt Certificate Date	Certifying	Certificate Date	Declared Roundtrip Efficiency	
	Brand*	Number		Certifying Entity	Certificate Date (mm/dd/yyyy)	Supplement SA Testing SA8-SA13	SA13 Volt- Var RPP <sup>2</sup>	Freq-Watt Volt-Watt SA14-SA15	Smart Inverter Profile Conformance	9 kW, 4.5 kWh, flow battery energy	Energy Capacity (kWh)	Power	Voltage (Vac)	Continuous Discharge Rate <sup>3</sup> (kW)	Certifying Entity	fication (SA8-: Certificate Date [moldaylyr]	Firmware Version(s) Tested	Freq-Watt Volt-Watt  Certificate Date [moldaylyr]	Certifying Entity	Certificate Date [moldaylyr] No Information	Declared Roundtrip Efficiency (%, Ac-AC) <sup>1</sup>	

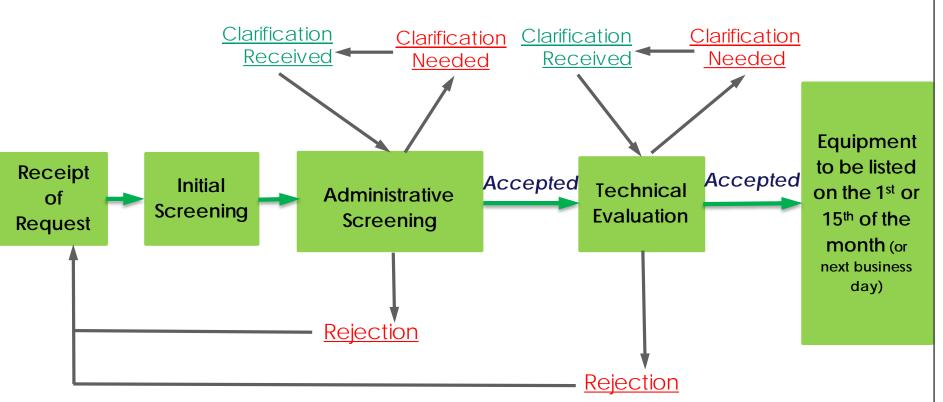


# Energy Commission's Battery & Energy Storage System Lists

- Requests for listing, equipment information and data are submitted by manufacturers
- Manufacturers' data is not guaranteed by the Energy Commission
- The lists are updated twice a month
- Per SB 1 Guidelines, Energy Commission reserves right to remove equipment for any reason adversely affecting the goals or successful implementation of the program



## **Energy Commission's Listing Request Review Process**





## **Energy Commission's Listing Request Review Process**

✓ Listing requests are accepted continuously

✓ Listing requests are processed on a first-in, first-out basis

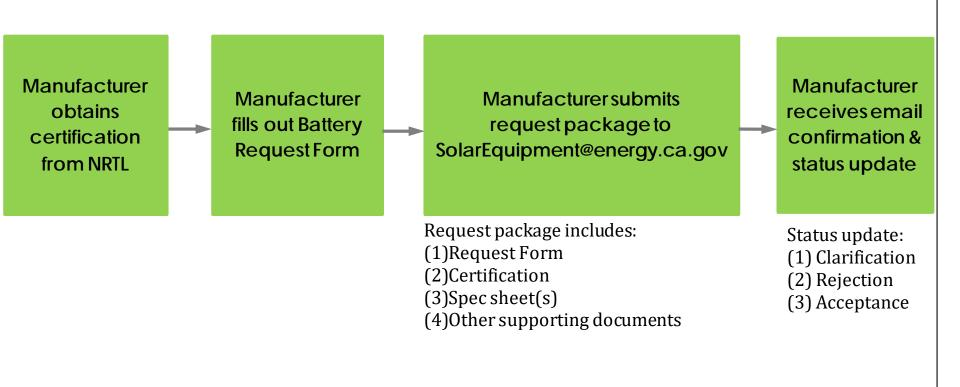
### **Listing Request Types:**

- Add equipment
- Revise equipment
- Remove equipment



### **Battery Listing Request**

Current steps for manufacturers to submit battery requests:





### **Battery Listing Request**

#### **Battery Listing Request must include:**

- 1. Battery Listing Request Form
- 2. Certificate of Compliance or ATM
  - UL 1973 from a NRTL
- 3. Manufacturer's spec sheet(s)

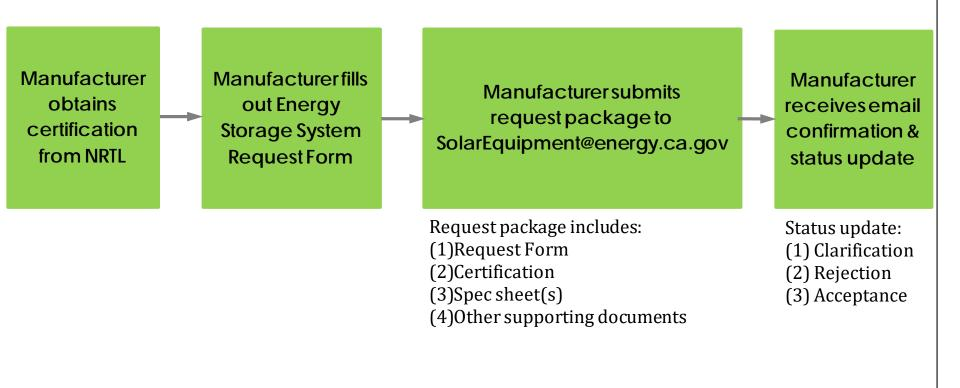
#### **Optional Documentation:**

☐ Joint Appendix 12 (JA12) Declaration Form



## **Energy Storage System (ESS) Listing Request**

Current steps for manufacturers to submit ESS requests:





### **Energy Storage System (ESS) Listing Request**

#### **Energy Storage System Package must include:**

- 1. Energy Storage System Listing Request Form
- 2. Certificate of Compliance or ATM
  - UL 9540 from a NRTL
- Manufacturer's Spec Sheet(s)

#### **Optional Documentation:**

- ☐ Joint Appendix 12 (JA12) Declaration Form
- Certification and Test Report Summary
  - UL 1741 including Supplement SA from a NRTL
- ☐ Common Smart Inverter Profile (CSIP) Certification



## **Listing Request Forms**

### Battery Listing Request Form

		ipment on Battery Lis					
Request Type: Add			ferent) to above name1: Yes N	D 🔲			
Reason for Revision							
Manufacturer Conta	act Name:						
Address: Phone Number:	_						
Email Address:							
Battery Model Number	New/ Existing	Technology	Brief Description	Maximum Continuous Discharge Rate <sup>2</sup> (kW)	Nameplate Energy Capacity (kWh)		
				_			
				<b>—</b>			
Was the test equipm		ed when the test was et) submitted for each	performed? n of the requested model numbers:		YES NO		
JA12 <sup>4</sup> (Optional):							
JA12 <sup>4</sup> (Optional):	on form com	npleted and submitted	?		YES NO		
JA12 <sup>4</sup> (Optional):  Is the JA12 declarati  Notes:							
JA12 <sup>4</sup> (Optional): Is the JA12 declarati  Notes:  (If you checked "N	lo" for any c	of the questions abo	? ve, please explain and attach su excluding marketing statements	pporting documentation			
JA12 <sup>4</sup> (Optional): Is the JA12 declarati  Notes:  (If you checked "N	lo" for any c	of the questions abo	ve, please explain and attach su	pporting documentation			
JA12 <sup>4</sup> (Optional):  Is the JA12 declarati  Notes:  (If you checked "N	lo" for any c	of the questions abo	ve, please explain and attach su	pporting documentation			
JA12 <sup>4</sup> (Optional):  Is the JA12 declarati  Notes:  (If you checked "N	lo" for any c	of the questions abo	ve, please explain and attach su	pporting documentation			
JA12 <sup>4</sup> (Optional): Is the JA12 declarati  Notes:  (If you checked "N	lo" for any c	of the questions abo	ve, please explain and attach su	pporting documentation			

### Energy Storage System (ESS) Request Form

ge System List: Yes	Maximum Continuous Discharge Rate <sup>1</sup> (kw)	Nominal Voltage (Vac)	Name Pov (kt	wer	Namepl Energ Capaci (kwh
ent) to above name*: \text{1}  ef Description	Maximum Continuous Discharge Rate <sup>1</sup> (kw)	Nominal Voltage (Vac)	Pou (ki	wer	Energ Capaci
of Description reference of the Community of the Communit	Maximum Continuous Discharge Rate <sup>2</sup> (kW)	Nominal Voltage (Vac)	Pou (ki	wer	Energ Capaci
r (NRTL) recognized by to to Mark) from a NRTL rformed?	Continuous Discharge Rate <sup>2</sup> (kW)	Voltage (Vac)	Pou (ki	wer	Energ Capaci
r (NRTL) recognized by to to Mark) from a NRTL rformed?	Continuous Discharge Rate <sup>2</sup> (kW)	Voltage (Vac)	Pou (ki	wer	Energ Capaci
r (NRTL) recognized by to to Mark) from a NRTL rformed?	Continuous Discharge Rate <sup>2</sup> (kW)	Voltage (Vac)	Pou (ki	wer	Energ Capaci
r (NRTL) recognized by to to Mark) from a NRTL rformed?	Continuous Discharge Rate <sup>2</sup> (kW)	Voltage (Vac)	Pou (ki	wer	Energ Capaci
r (NRTL) recognized by to to Mark) from a NRTL rformed?	Continuous Discharge Rate <sup>2</sup> (kW)	Voltage (Vac)	Pou (ki	wer	Energ Capaci
r (NRTL) recognized by to to Mark) from a NRTL rformed?	Continuous Discharge Rate <sup>2</sup> (kW)	Voltage (Vac)	Pou (ki	wer	Energ Capaci
n to Mark) from a NRTL		nal Safety and			
n to Mark) from a NRTL		nal Safety and			
n to Mark) from a NRTL		nal Safety and			
n to Mark) from a NRTL		nal Safety and			
n to Mark) from a NRTL		nai salety and			_
rformed?	FL and for the re		-	YES 🔲	NO
rformed?		quested		_	. —
		,		YES 🔲	NO
				YES 🗐	l no
uested model number			-		_
	er?²			YES 🔲	NO
		under the		YES 🔲	NO
ber <sup>4</sup> of the inverter:			In	verter [	ESS
nt (SRD) used for the te	tests?		T	YES 🔲	NO
	ting in accordan	co with III	+	_	+
to analyted decine testing		ice with OF		YES 🔲	NO
ity enabled during testi	J 222.0011				
ty enabled during testing the the Volt-VAr test (SA:		with reactive	Do	ocument	Pag
	A13) was done v		-	YES	Pag NO
at the Volt-VAr test (SA:	A13) was done v				
/ (NR clud ber4	st Include Support TL) whose Scope es UL 1741? of the inverter:	st Include Supplement SA): TL) whose Scope of Recognition es UL 1741? <sup>3</sup> of the inverter:	st Include Supplement SA): Ti) whose Scope of Recognition under the es UL 1741? <sup>1</sup> of the inverter:	st Include Supplement SA): TI) whose Scope of Recognition under the s UL 174121 In The inverter Included The Include The Inclu	st include Supplement SA): Ti) whose Scope of Recognition under the st UL 1741?  Of the inverter.  Inverter



## California Energy Commission Efficiency Division

Title 24 Hotline Contact Information:

Title24@energy.ca.gov (916) 654-5106





- Joint Appendix 12 (JA12) of the 2019 Building Energy Efficiency Standards provides the requirements for a battery energy storage system, in combination with an on-site photovoltaic system, to qualify for compliance credit towards meeting the required energy budget.
- New Joint Appendix outlines the minimum qualification requirements for battery storage systems for compliance credit in Title 24 – All batteries must be certified to CEC

#### Minimum Performance Requirements

- Minimum usable Capacity of 5 kWh
- Round-trip efficiency of at least 80 percent; performance credit for better performing systems
- Energy capacity retention of 70 percent after 4,000 cycles or 70 percent under a 10-year warranty



#### General Control Requirements

- Applicable to all batteries in JA12.
- Remote program capability for charge/discharge periods.
- Programmed to first meet the load of the dwelling with capability to discharge to the grid with a DR signal.
- Two times a year, perform system check to ensure the battery is not left in backup mode.



At time of inspection, the battery shall meet one of the following control strategies, and have the capability to switch to others:

#### Basic Control

Charge when generations is greater than load, discharge when PV production is less than the dwelling load

#### Time-of-Use (TOU) Control

- Same charging protocol as Basic Control
- Discharging to dwelling and/or grid only during peak TOU hours July 1 thru September 30; remainder of the year, Basic Control



#### Advanced Demand Response Control

- Programmed as Basic Control or TOU control
- Upon receipt of DR signal, the battery can change the charge/discharge periods to coincide with highest value critical peak hours.



#### • JA12 Certification

- Manufacturer shall complete a declaration statement certifying the battery storage models that complies with JA12.
- Also indicate on the declaration which control strategies the battery storage is capable to perform, along with maximum continuous charge/discharge rate, roundtrip efficiency and usable capacity.



## **Summary Tables – Listing Request Documentation Requirements**

<b>Battery Request</b>	Required Documents
New Add	Request Form, UL 1973 Certificate, Spec Sheet
Optional: JA12	In addition to "New Add" required documents, JA12 Declaration Form
Revising Data	Request Form, UL 1973 Certificate, Other Supporting Documents As Needed
ESS Request	Required Documents
New Add	Request Form, UL 9540 Certificate, Spec Sheet
Optional: UL 1741 SA	<i>In addition to "New Add" required documents</i> , UL 1741 SA Certificate, UL 1741 SA Test Summary
Optional: CSIP	In addition to "New Add" required documents, Certification to CSIP
Optional: JA12	In addition to "New Add" required documents, JA12 Declaration Form
Revising Data	Request Form, UL 9540 Certificate, Other Supporting Documents As Needed



## Tips for a Successful Listing Request (for all equipment)

- 1. Always **download** the **current forms** from GoSolarCalifornia website
- 2. Read <u>listing request instructions</u> before completing the form
- 3. The **manufacturer** completes and submits the request form
- 4. Any questions, please contact <u>916-654-4120</u> or email <u>SolarEquipment@energy.ca.gov</u>
- 5. Accurate, complete, and consistent information (e.g. manufacturer name, address, model numbers, etc.) on:
  - Request Form
  - Certificate of Compliance/ATM
  - Spec Sheet



## Tips for a Successful Listing Request (Continued)

- 6. Certificate of Compliance or ATM issued by NRTL
- 7. Confirm there is **no confidential or proprietary info** in the submission
- 8. Each request **must** contain *all* required documents
- 9. Submit all documentation (required and optional) in <u>ONE</u> email request to <u>SolarEquipment@energy.ca.gov</u>



### **Common Reasons for Rejection**

- 1. Using an outdated version of a listing request form.
- 2. Incomplete package, missing information or documents.
- 3. Model numbers on the Request Form and Certificate do not match.
- 4. Certificates or spec sheets are submitted in editable format.
- 5. Certificate not signed or stamped and dated by testing lab.



Grid Support Solar Inverter List (Full Data)

Data has not changed since April 15, 2019

## **Updates and Revisions to Inverter List Format**

	es																
	or List of Eligible Inverters" Expire																
% Equipme	ent is in the process of being rem	oved from the lis					lelines for California's Solar Electric Incentiv	e Programs (Se	nate Bill 1) a	at:							
			Guidelines fo	r California's Sola	r Electric Incentiv	e Programs (Sena	ite Bill 1)										
(1) Any text in brac	kets at the end of the Model Num		the Manufacturer				ites the specified voltage option for that mo n eligible option.	del number, if p	provided; mo	dels with							
(2) Hybrid invert	ters are capable of taking DC pow						ted on both the solar and battery inverter lis	s to reflect the	dual function	onality.							
(3) RPP:	UL 1741 SA13 tested with reactive	power priority (w	hen operating at	apparent power c	apacity, inverter v	vill reduce active	power as needed to ensure curve-required r	eactive power	is provided)								
	fall are required to comply with S	upplement SA. M	ultiple certificate	dates with differ	ent firmware vers	ions may be liste	ne listed Certificate Date; multiple firmware and if new firmware versions were certified ur NRTL for the most current information.										
• Microinverter ha							ternal device mentioned in Notes. Certification in	formation perta	ins to externa	l device.							
	Blu	ue colored text in	dicates that the m	odel number occ	urs multiple time	s on the list unde	r different manufacturer names.										
Manufacturer Name	Model Number <sup>1</sup>	Hybrid Inverter <sup>2</sup>	UL 1741 Supplement SA Testing	UL 1741 SA13 Volt-Var	UL 1741 SA Freq-Watt Volt-Watt	Common Smart Inverter Profile Conformance	Description	Maximum Continuous Output Power at Unity Power Factor	Nominal Voltage	Weighted Efficiency		L 1741 Supplement SA rtification (SA8-SA13)		UL 1741 SA13 Volt-Var	UL 1741 SA Freq-Watt Volt-Watt	CSIP Cert	tification
		PV and Battery	SA8-SA13	RPP <sup>3</sup>	SA14-SA15	CSIP		(kW)	(Vac)	(%)	Certifying Entity	Certificate Date [mo/day/yr]	Firmware Version(s) Test	SI-1R Listing Date	Certificate Date	Certifying Entity	Certif Da [mo/da
-	▼	▼	-	▼										I (mo/dav/v *			
Solar Example	EX-PV-3 [208V]	N	Y	Y	N	N	3 kW, 208 Vac Grid Support Utility Interactive Inverter	3	208	96	TUV Rheinland of North America	[05/10/2017]	[1.0]	(mo/day/y * 10/15/2018	No Information	No Information	Inform
Solar Example  Hybrid Example	EX-PV-3 [208V] ES-7T-x [240V]	N Y	Y	Y	N Y	N N		7.68			North America	[05/10/2017]	[1.0]		No Information Submitted		No
							Interactive Inverter 7680 W, 240 Vac, Muti-mode Grid Support Utility Interactive Solar and Energy Storage	7.68			North America			10/15/2018	No Information Submitted	Information Submitted No Information	Inform Subm No Inform
							Interactive Inverter 7680 W, 240 Vac, Muti-mode Grid Support Utility Interactive Solar and Energy Storage	7.68			North America			10/15/2018	No Information Submitted	Information Submitted No Information	Inform Subm No Inform
							Interactive Inverter 7680 W, 240 Vac, Muti-mode Grid Support Utility Interactive Solar and Energy Storage	7.68			North America			10/15/2018	No Information Submitted	Information Submitted No Information	Inform Subm No Inform
							Interactive Inverter 7680 W, 240 Vac, Muti-mode Grid Support Utility Interactive Solar and Energy Storage	7.68			North America			10/15/2018	No Information Submitted	Information Submitted No Information	Inform Subm No Inform
							Interactive Inverter 7680 W, 240 Vac, Muti-mode Grid Support Utility Interactive Solar and Energy Storage	7.68			North America			10/15/2018	No Information Submitted	Information Submitted No Information	Inform Subm No Inform
							Interactive Inverter 7680 W, 240 Vac, Muti-mode Grid Support Utility Interactive Solar and Energy Storage	7.68			North America			10/15/2018	No Information Submitted	Information Submitted No Information	Inform Subm No Inform
							Interactive Inverter 7680 W, 240 Vac, Muti-mode Grid Support Utility Interactive Solar and Energy Storage	7.68			North America			10/15/2018	No Information Submitted	Information Submitted No Information	Inform Subm No Inform
							Interactive Inverter 7680 W, 240 Vac, Muti-mode Grid Support Utility Interactive Solar and Energy Storage	7.68			North America			10/15/2018	No Information Submitted	Information Submitted No Information	Inform Subm No Inform
							Interactive Inverter 7680 W, 240 Vac, Muti-mode Grid Support Utility Interactive Solar and Energy Storage	7.68			North America			10/15/2018	No Information Submitted	Information Submitted No Information	Inform Subm No Inform
							Interactive Inverter 7680 W, 240 Vac, Muti-mode Grid Support Utility Interactive Solar and Energy Storage	7.68			North America			10/15/2018	No Information Submitted	Information Submitted No Information	Inform Subm No Inform
							Interactive Inverter 7680 W, 240 Vac, Muti-mode Grid Support Utility Interactive Solar and Energy Storage	7.68			North America			10/15/2018	No Information Submitted	Information Submitted No Information	Inform Subm No Inform



### **Additional Resources for Applicants**

Notices and program updates will be posted on the "Workshops, Notices and Training" webpage www.gosolarcalifornia.ca.gov/equipment/events.php

Sign up on Solar Equipment List Serve to receive automated emails (bottom right corner of webpage)

https://www.energy.ca.gov/programs-andtopics/topics/renewable-energy/solar-equipment-lists

Solar and Storage Online Lists Contact Information SolarEquipment@energy.ca.gov
(916) 654-4120

JA12 Declaration Form & Instructions
Title24@energy.ca.gov
(916) 654-5106



## Q&A



Contact us via email at <a href="mailto:SolarEquipment@Energy.ca.gov">SolarEquipment@Energy.ca.gov</a>

Or call us at (916) 654-4120 for any further questions.